# trace lockers









Lockers offer clean and functional opportunities for interactive work spaces.

Add a custom laminate top to coordinate ganged locker groups to existing desks and decor.



Trace lockers are built to be tough, but they love to show off. Add a focal point with a splash of color, laminate front, or full laminate to create a one-of-a-kind appeal in any environment.







With a wide selection of sizes and configurations, both personal and shared work spaces can be tailored to suit individual storage needs.



Laminate fronts with electronic locks as door pulls. 3






Single Lockers W: 12", 15", 18" H : 39-7/8", 51-3/8", 65-7/8" D : 18", 24"



Double Lockers W: 12", 15", 18" H : 65-7/8" D : 18", 24"



Quad Lockers W: 24", 30" H : 65-7/8" D : 18", 24"



Single Wide 2-Door Cubby W: 12", 15" H : 34-3/4" D : 18"



Single Wide 3-Door Cubby W: 12", 15" H : 50-3/8"

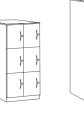
D:18"

Single Wide 4-Door Cubby W: 12", 15" H : 65-7/8" D : 18"






Double Wide 4-Door Cubby W:24", 30" H:34-3/4" D:18"

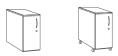


D:18"

Double Wide 6-Door Cubby W:24", 30" H:50-3/8" Double Wide 8-Door Cubby W:24", 30" H:65-7/8" D : 18"



Personal Locker W: 18" H : 65-7/8" D:18"



Freestanding Mini Locker W: 10" H : 20" D:18-1/4"

Mobile Mini Locker W: 10" H : 21 - 3/4" D:18-1/4"



#### A: Full Pull

S/N: Satin Nickel Pull

Q: Bar Pull



#### GO Keyless

**Door Pulls** 

pull styles.

Customize the aesthetic of your lockers with a selection of door

GO's electronic locks eliminate the hazards of lost or stolen keys in the workplace. Each can be used to combine lock and door pull in one or with the Full Pull on metal lockers.





E-Lock

E-Lock Mini RFID (RM)

-

E-Lock Mini Keypad (VM)



**UM** Series



LL Series









Hasp

Standard Locks Locks can be keyed alike.



Identify and catalog individual lockers with metal number plates, which may be attached with rivets at time of locker installation or using permanent peel-and-stick tape.



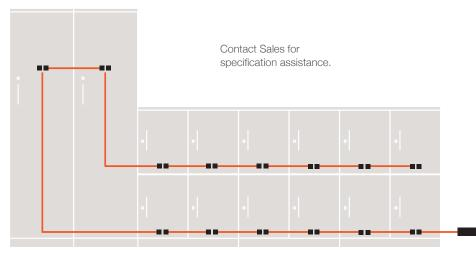
SL Series





### Power Where You Need It

Keep electronic devices charged, ready, and secure. A single power feed can accommodate up to 40 lockers, with plug-in power inside each locker and wires routed outside and behind the cabinets.



### GO With Color

Adding a pop of color to your lockers can make a dramatic statement in any space. We offer the best color selection in the industry, including:

- 72 standard colors
- Additional "Industry Favorite" colors
- Custom color-match services

#### Laminate Fronts

Laminate or TFL fronts add warmth and texture to your locker doors.

- 16 standard laminates, plus 3 TFL options for cost-effective doors or drawer fronts
- Custom laminates also welcome





## The Ultimate Personal Locker

Take a peak inside our Personal Locker and you'll find additional features that make it an ideal add-on to individual workspaces. Part locker, part storage tower, there's separate hanging space for the jacket or sweater, a top shelf and two adjustable shelves for office and personal items, and an added pull-out rack for organizing files.



902 East 4th Street Ludington, MI 49431 888-712-8582 greatopenings.com goorders@greatopenings.com