

Great Openings Education Products Price List



QUICK REFERENCE FOR ORDERING

PAINT FINISHES

Great Openings Standard Colors

Allstee	·I	Hawor	th
0217 01A7 0073 0232 0231 0536 0683 0345 0166 0239	Brilliant White Champagne Metallic Cloud Driftwood Flint Loft Muslin Parchment Platinum Metallic Fossil	0159 02Z8 0141 0006 0547 0205 02Z9 0112 02Y9 0131	Beige Cement Textured Chalk Charcoal Graphite Greytone Grout Textured Putty Silver Metallic Smoke
Herma	n Miller	Knoll	
0256 0257 0004 0001 0744 0666 02L6 0784 0348	Black Umber Light Grey Medium Tone Dark Tone Metallic Champagne Silver Metallic Soft White Warm Grey Neutral Innertone Light	0968 0272 0273 02Y7 0623 0188 02Y6 0756 02X9 0030	Beige Mist Metallic Bright White Smooth Bright White Textured Brown Folkstone Grey Medium Grey Medium Metallic Grey Sandstone Silver Metallic Soft Grey
Steelca		Teknio	n
0995 0668 0044 0998 0678 0722 02A4 0666 0705 0280	Arctic White Textured Black Textured Black Carbon Metallic Textured Fieldstone Textured Midhight Textured Milk Platinum Metallic Sterling Metallic Warm White	02M0 02X5 02M3 02A3 02U2 02M2 02X7 02Z0 02X4 02N0	Arctic Textured Espresso Textured Granite Grey Latte Textured Nevada Platinum Metallic Satin Black Silver Textured Storm White Textured

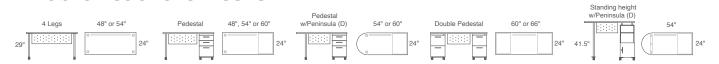
Dwelling Color Palette

03Q9 03Q7	Special Gray Bracing Blue	03Q4 03P8	Jonquil Garden Sage
03Q8	Honest Blue	03Q5	Emberglow
03Q0	Retreat	03Q3	Chamois
03Q1	Riverway	03Q6	Brandywine
03P9	Independent Gold	03Q2	Antique Red

LAMINATES

GO Part #	HPL Laminate	Brand Code
DWDW BKBK FGFG SGSG DMGH DZDZ SLSL GYGY B4B4 NNNN S8S8 BGBG RHRH BCBC WCWC KMKM	Designer White Black Fashion Grey Shadow Slate Grey Desert Zephyr Steel Mesh Grey Mesh Bleached Legno Neutral Twill Sarum Twill Brighton Walnut River Cherry Biltmore Cherry Wild Cherry Kensington Maple	Wilsonart D354-60 HPL Wilsonart 1595-60 HPL Wilsonart 381-60 HPL Wilsonart D96-60 HPL Wilsonart D91-60 HPL Wilsonart D91-60 HPL Wilsonart 4847-38 HPL Wilsonart 4877-38 HPL Formica 8845-58 HPL Formica 8826-58 HPL Formica 8827-58 HPL Wilsonart 7922K-07 HPL Wilsonart 7922K-07 HPL Wilsonart 7924K-07 HPL Wilsonart 7924K-07 HPL Wilsonart 7054-60 HPL Wilsonart 10776-60 HPL

Mobile Teacher's Desks





4 Leg

- Features four legs
- 48" and 54" widths
- · Perforated modesty panel
- Locking 50mm casters
- Optional grommet \$30



- · Choose File File or Box File pedestal in left or right handed configuration
- 48", 54" and 60" widths
- Perforated modesty panelStandard or "D" Peninsula worksurface
- · Locking 50mm casters
- Optional grommet \$30



Double Pedestal

- · Features 2 pedestals -File/File or File/File /Box/File
- 60" and 66" widths
- Perforated modesty panel
- Locking 50mm casters on pedestal fronts
- Optional grommet \$30



Standing Height

- · Side grommets for cord access
- Locking storage and open compartment with adj. shelf
- 50mm black/grey locking casters (2L/2NL) integrated into outrigger base for stability
- "D" Peninsula worksurface

Part # Part # List

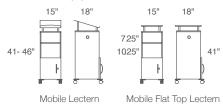
- · Satin nickel loop pull "S
- Optional grommet \$30

Н	D	W	Description	Part #	Part # Met. Color	Part # Lam/Edge	List Price
4 Le	g De	sk					
29	24	48	GOED 24" D \times 48" W mobile desk with laminate worksurface, (4) legs, and perf mod panel	MTD2448	?	?	\$ 1,699
29	24	54	GOED 24" D \times 54" W mobile desk with laminate worksurface, (4) legs, and perf mod panel	MTD2454	?	?	\$ 1,767
Sina	le Pe	edestal Desk					
29	24	48	GOED 24" D \times 48" W desk with laminate work surface and B/B/F ped with Satin nickel loop pull, 2 legs with casters, and perf mod panel	MTDUS32448S	?	?	\$ 2,044
29	24	54	GOED 24" D \times 54" W desk with laminate work surface and B/B/F ped with Satin nickel loop pull, 2 legs with casters, and perf mod panel	MTDUS32454S	?	?	\$ 2,112
29	24	54	GOED 24" D \times 54" W desk with Peninsula (D) laminate work surface and B/B/F ped with Satin nickel loop pull, 2 legs with casters, and perf mod panel	MTPUS32454S	?	?	\$ 2,233
29	24	60	GOED 24" D \times 60" W desk with laminate work surface and B/B/F ped with Satin nickel loop pull, 2 legs with casters, and perf mod panel	MTDUS32460S	?	?	\$ 2,120
29	24	60	GOED 24" D \times 60" W desk with Peninsula (D) laminate work surface and B/B/F ped with Satin nickel loop pull, 2 legs with casters, and perf mod panel	MTPUS32460S	?	?	\$ 2,280
29	24	48	GOED 24" D \times 48" W desk with laminate work surface and F/F ped with Satin nickel loop pull, 2 legs with casters, and perf mod panel	MTDUS22448S	?	?	\$ 1,979
29	24	54	GOED 24" D \times 54" W desk with laminate work surface and F/F ped with Satin nickel loop pull, 2 legs with casters, and perf mod panel	MTDUS22454S	?	?	\$ 2,047
29	24	54	GOED 24" D \times 54" W desk with Peninsual (D) laminate work surface and F/F ped with Satin nickel loop pull, 2 legs with casters, and perf mod panel	MTPUS22454S	?	?	\$ 2,168
29	24	60	GOED 24" D \times 60" W desk with laminate work surface and F/F ped with Satin nickel loop pull, 2 legs with casters, and perf mod panel	MTDUS22460S	?	?	\$ 2,055
29	24	60	GOED 24" D \times 60" W desk with Peniinsula (D) laminate work surface and F/F ped with Satin nickel loop pull, 2 legs with casters, and perf mod panel	MTPUS22460S	?	?	\$ 2,215
29	30	48	GOED 30" D \times 48" W desk with laminate work surface and B/B/F ped with Satin nickel loop pull, 2 legs with casters, and perf mod panel	MTDUS33048	?	?	\$2,279
29	30	54	GOED 30" D \times 54" W desk with laminate work surface and B/B/F ped with Satin nickel loop pull, 2 legs with casters, and perf mod panel	MTDUS33045	?	?	\$2,350
29	30	54	GOED 30" D \times 54" W desk with Peninsula (D) laminate work surface and B/B/F ped with Satin nickel loop pull, 2 legs with casters, and perf mod panel	MTPUS33054	?	?	\$2,565
29	30	60	GOED 30" D \times 60" W desk with laminate work surface and B/B/F ped with Satin nickel loop pull, 2 legs with casters, and perf mod panel	MTDUS33060	?	?	\$2,376
29	30	60	GOED 30" D \times 60" W desk with Peninsula (D) laminate work surface and B/B/F ped with Satin nickel loop pull, 2 legs with casters, and perf mod panel	MTPUS33060	?	?	\$2,672
Doul	ole P	Pedestal Desk					
29	24	60	GOED 24" D \times 60" W mobile double pedestal desk with laminate worksurface, F/F and B/B/F peds with Satin nickel loop pull, and perf mod panel	MTDUS52460S	?	?	\$ 2,400
29	24	60	GOED 24" D \times 60" W mobile double pedestal desk with laminate worksurface, (2) F/F peds with Satin nickel loop pull and perf mod panel	MTDUS42460S	?	?	\$ 2,335
29	24	66	GOED 24" D \times 66" W mobile double pedestal desk with laminate worksurface, F/F and B/B/F peds with Satin nickel loop pull, and perf mod panel	MTDUS52466S	?	?	\$ 2,442
29	24	66	GOED 24" D \times 66" W mobile double pedestal desk with laminate worksurface, (2) F/F peds with Satin nickel loop pull, and perf mod panel	MTDUS42466S	?	?	\$ 2,377
Stan	ding	Height Desk					
41.5	24	54	GOED 24" D \times 54" Left Hand Standing Height Desk with Peninsual (D) laminate work surface and pen shelf and closed storage, Satin nickel loop pull, leg with 2 casters, and perf mod panel	LSMLDUS2454	?	?	\$2,522
41.5	24	54	GOED 24" D \times 54" Right Hand Standing Height Desk with Peninsual (D) laminate work surface and pen shelf and closed storage, Satin nickel loop pull, leg with 2 casters, and perf mod panel	RSMLDUS2454	?	?	\$2,522

Mobile Lectern



- · Raised platform laminate lectern surface
- · Side grommets for cord access
- · Locking storage and open compartment with adjustable shelf
- 50mm black/grey locking casters (2L/2NL) integrated into outrigger base for stability
- · Satin nickel loop pull "S"





н	D	W	Description	Part #	Part # Metal Color	Part # Lam/Edge	List Price
41/46	18	15	GOED Mobile lectern with left hinge door and open storage	LGS4905	?	?	\$ 2,250
41/46	18	15	GOED Mobile lectern with right door and open storage	RGS4905	?	?	\$ 2,250
41/46	18	15	GOED Mobile flat top lectern with left hinge door and open storage	LGS4917	?	?	\$ 2,250
41/46	18	15	GOED Mobile flat top lectern with right door and open storage	RGS4917	?	?	\$ 2,250

Mobile Bookcase

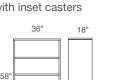


· Adjustable shelf

36"

- 50mm black/grey locking casters (2L/2NL) integrated into outrigger base for stability
- 31" and 44" height bookcases available with inset casters

18"





Outrigger Caster

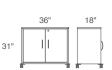
Н	D	W	Description	Part #	Part # Metal Color	List Price
31	18	36	GOED Mobile Bookcase with inset casters and 1 adjustable shelf	MEB3831	?	\$1,332
31	18	36	GOED Mobile Bookcase with outrigger casters and 1 adjustable shelf	MEB3631	?	\$1,520
44	18	36	GOED Mobile Bookcase with inset casters and 2 adjustable shelves	MEB3844	?	\$1,562
44	18	36	GOED Mobile Bookcase with outrigger casters and 2 adjustable shelf	MEB3644	?	\$1,702
58	18	36	GOED MobileBookcase with outrigger casters and 3 adjustable shelves	MEB3658	?	\$2,021

18"

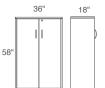
Mobile Storage



- · Locking storage
- Adjustable shelf
- 50mm black/grey locking casters (2L/2NL) integrated into outrigger base for stability
- 31" and 44" heights available with inset casters
- · Satin nickel loop pull "S"









Outrigger Caster

Н	D	W	Description	Part #	Part # Metal Color	List Price
31	18	36	GOED Mobile Storage cabinet with inset casters and 1 adjustable shelf, 2 doors, UM lock and satin nickel loop pull	MED3831	?	\$1,950
31	18	36	GOED Mobile storage cabinet with outrigger casters and 1 adjustable shelf, 2 doors, UM lock and satin nickel loop pull	MED3631	?	\$1,950
44	18	36	GOED Mobile storage cabinet with inset casters and 2 adjustable shelves, 2 doors, UM lock, Satin nickel loop pull	MED3844	?	\$2,243
44	18	36	GOED Mobile storage cabinet with outrigger casters and 2 adjustable shelves, 2 doors, UM lock, Satin nickel loop pull	MED3644	?	\$2,243
58	18	36	GOED Mobile storage cabinet with 3 adjustable shelves, with outrigger casters, 2 doors, UM lock, Satin nickel loop pull	MED3658	?	\$2,798


Mobile Laminate Back-To-Back Bookcase



- Available in 16 laminates (HPL) with matching 3mm edge bands
- · Adjustable metal shelves available in 72 standard paint finishes
- 75mm black casters (2L/2NL)
- Optional premium caster upgrade which includes outrigger base and soft wheel caster, choice of 72 standard paint finishes



Optional Outrigger Casters Add \$291



н	D	W	Description	Part #	Part # Metal Color	List Price
36	24	30	GOED Mobile Back-to-Back Bookcase with 2 adjustable shelves	B2B3036	?	\$3,057
55	24	30	GOED Mobile Back-to-Back Bookcase with 3 adjustable shelves	B2B3055	?	\$3,665
36	24	36	GOED Mobile Back-to-Back Bookcase with 2 adjustable shelves	B2B3636	?	\$3,083
55	24	36	GOED Mobile Back-to-Back Bookcase with 3 adjustable shelves	B2B3655	?	\$4,101

Mobile Laminate Cubbys

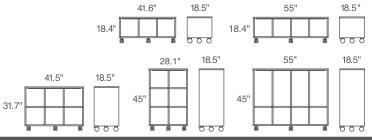


- · Available 16 laminates (HPL) with matching 3mm edge bands
- · 75mm black casters (2L/2NL)
- · Center caster for added support
- Optional premium caster upgrade which includes outrigger base and soft wheel caster, choice of 72 standard paint finishes
- Optional 1.5" thick integrated cushion on single height cubbys
- · Optional translucent bins available in 2 heights
- · Coat hook storage on cubby Locker



Optional Outrigger Casters Add \$291



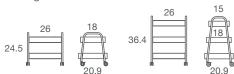


н	D	W	Description	Part #	Part # Lam Color	Fabric	List Price
18.4	18.5	41.6	HPL Mobile Open Cubby 3W x 1 HI	LOP8JY7	?	-	\$2,873
19.2	18.5	41.6	HPL Mobile Open Cubby with cushion 3W x 1 HI	LOP8JY7C	?	?	\$3,349
18.4	18.5	55	HPL Mobile Open Cubby 4W x 1 HI	LOP3JY6	?	-	\$2,895
19.2	18.5	55	HPL Mobile Open Cubby with cushion 4W x 1 HI	LOP3JY6C	?	?	\$3,410
31.7	18.5	41.5	HPL Mobile Open Cubby 3W x 2 HI	LOP1KY7	?	-	\$3,480
45	18.5	55	HPL Mobile Open Cubby Locker 4W x 2 HI	LOP2JY4	?	-	\$5,048
9	16.8	12.25	9 Inch Bin - translucent	F2520	?	-	\$80
12	16.8	12.25	12 Inch Bin - translucent	F0320	?	-	\$89

M3 Cart



- · Grey PET felt tray liners
- 12 gauge powder coated steel in 72 standard colors plus custom paint colors
- · Includes black 37mm casters (2) locking and (2) non-locking
- · Weight limits of 200 lbs



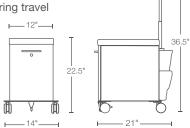
Description	Н	D	W	Pkg Wt	Pkg Cube	Part #	Metal Color	List Price
M3 Mini Cart - 2 Tier	24-1/2	20.9	26	62 lb	13 ft	MIM2426	?	\$1,335
M3 Team Cart - 3 Tier	36.4	20.9	26	76 lb	19 ft	MIM3626	?	\$1,680

Personal Storage

Slim XLT



- · Bottom drawer may be specified as single-sided (left or right) or two-sided
- · A two-sided drawer includes file bars to accommodate letter or legal hanging files
- · A concealed top drawer is accessible when bottom drawer is open
- · Cushion is 1" foam
- Linear yardage required for COM fabric (20 units or fewer): Slim 3/4 yard
- · Unless otherwise specified, the fabric grain on cushions will be applied "front-to-back"
- 75mm black casters (2L/2NL) integrated into outrigger base for added stability and higher clearance
- · Ergonomic, three-stage telescoping handle
- Rear storage bag with one full-length and one half-length pocket for laptop and accessories
- · Self closing slides keep drawer closed during travel



н	D	W	Description	Top Option	Drawer access from side	Pkg	Pkg Cube	Part #	Front	Part #	Metal Color	Fabric #	GR 1 Price	GR 2 Price				COM Price
22-1/2	21	14	XLT one-sided drawer	cushion	left	54 lb	3.8 ft	SLU	?	5650C	?	?	\$1,301	\$1,405 \$	31,447 \$	31,489	\$1,524	\$1,296
22-1/2	21	14	XLT one-sided drawer	cushion	right	54 lb	3.8 ft	SRU	?	5650C	?	?	\$1,301	\$1,405 \$	31,447 \$	31,489	\$1,524	\$1,296
22-1/2	21	14	XLT two-sided drw. & file bars	cushion	n/a	54 lb	3.8 ft	STU	?	5650C	?	?	\$1,338	\$1,439 \$	31,480 \$	31,522	\$1,557	\$1,332

Odie



24"

22"

12"

14"

- All Great Openings products meet or exceed applicable ANSI-BIFMA standards for durability and safety
- 14 gauge steel frame and 12 gauge steel door, available in 72 standard colors and custom powder coat finishes
- · Laminate interior shelf, back and fascia, available in white, grey or black
- Dual Durometer 75mm black/grey locking casters (2L/2NL) integrated into outrigger base for stability
- · Ergonomic, three-stage telescoping handle
- Drawer bin includes self-closing suspension with file bar to accommodate side-toside letter or legal files
- Detachable hook for hanging bags
- · 200 lb weight limit
- · UM series lock, core-removable, master keyed, matte black finish
- Optional low-profile vinyl pad with wrap-around design and magnetic attachment available in four colors



Description	Н	D	W	Pkg Wt	Pkg Cube	Part #	Metal Color	Laminate/Vinyl	List Price
Odie	24	20	12	62 lb	5.3 ft	LNA-2418	?	?	\$1,557
Magnetic Vinyl Pad	3/8	18	15	na	na	NACX0018XXXXK		?	\$323

Personal Storage

Chester



- · 5th wheel on front drawer to prevent tipping
- · A concealed top drawer is accessible when bottom drawer is open
- Full depth rear storage well for bags and larger items
- Curved profile hinged laminate top or cushion includes gas cylinder pneumatic guide, with easy-down mechanism
- Markerboard panel on underside of top (cushion only)
- · Includes a soft recycled rubber landing pad on compartment shelf
- · A grommet is located in the top back of the cabinet
- · OPTIONS AND ACCESSORIES
- · Hanging side bin for active documents
- · Lock System
- Includes two UM series locks, keyed alike, black-faced, master-keyed, and core-removable (may be keyed-alike in the field)
- Linear yardage required for COM fabric is 1 yard (20 units or fewer)
- Unless otherwise specified, the fabric grain on cushions will be applied "front-to-back"; the "front" is the side with drawers



DIMENSIONS



Н	D	W	Caster Style	Hinge Location				Front	Part #	Metal Color	Fabric #	Lam/ Edge	List Price	GR 1 Price	GR 2 Price	GR 3 Price	GR 4 Price	GR 5 Price	COM Price
Laminat	е Тор																		
21-7/8	23-1/2	15-1/4	black	left	68 lb	5.9 ft	EGL	?	6565	?	n/a	?	\$1,674						
21-7/8	23-1/2	15-1/4	black	right	68 lb	5.9 ft	EGR	?	6565	?	n/a	?	\$1,674						
Cushion	ıl) qoTı	ncludes	markerb	oard)															
22-1/4	23-1/2	15-1/4	black	left	68 lb	5.9 ft	EGL	?	6565	?	?	n/a		\$1,536	\$1,659	\$1,707	\$1,757	\$1,795	\$1,530
22-1/4	23-1/2	15-1/4	black	right	68 lb	5.9 ft	EGR	?	6565	?	?	n/a		\$1,536	\$1,659	\$1,707	\$1,757	\$1,795	\$1,530
5-3/4	2-1/2	15	side bin	n/a	5 lb	1.5 ft	MFP	n/a	0065	?	n/a	n/a	\$125						

Admin Storage

Lateral File



- · Counterweight is required if not ganged together or otherwise anchored
- Trace lateral files with flipper door on top, when installed in a "built-in" wall situation will
 require a minimum of 1-1/2" clearance above the cabinet for the flipper door to go up and
 over the top

Н	D	W	Cabinet Style	Contains	Pkg Wt	Pkg Cube	Part #	Front	Part #	Metal Color	Price
28-3/8	18-1/4	36	2-high	2 drawers	114 lb	14.0 ft	RG	?	C401	?	\$1,353
39-7/8	18-1/4	36	3-high	3 drawers	156 lb	19.6 ft	RG	?	C702	?	\$1,822
51-3/8	18-1/4	36	4-high	4 drawers	198 lb	26.0 ft	RG	?	D103	?	\$2,242

Double Door Storage Cabinet



- · Common laminate tops are available
- 140lb helf load capacity Note: each shelf is 3/4" tall
- · 168lb cabinet top weight capacity

Н	D	W	Description	Pkg Wt	Pkg Cube	Part #	Door Style	Part #	Metal Color	Price
28-3/8	18-1/4	36	2-high double door 1 adjustable shelf	78 lb	15.5 ft	CG	?	02F3	?	\$1,528
39-7/8	18-1/4	36	3-high double door 2 adjustable shelves	100 lb	20.6 ft	CG	?	05F3	?	\$1,735
51-3/8	18-1/4	36	4-high double door 3 adjustable shelves	125 lb	26.1 ft	CG	?	08F3	?	\$2,078

Storage Towers



- · Single lock captures all doors and drawers
- · Coat closet includes side-to-side coat rod

Н	D	W	Hinge	Drawer Options	Pkg Wt	Pkg Cube	Part #	Front Style	Part #	Metal Color	Price
51-3/8	23 -1/2	15 -1/4	left	file/file 24.5" cupboard	85 lb	14.2 ft	CL	?	K409	?	\$1,801
51-3/8	23 -1/2	15 -1/4	left	box/box/file 24.5" cupboard	87 lb	14.2 ft	CL	?	K411	?	\$1,977

Н	D	W	Coat Door	Drawer Options	Pkg Wt	Pkg Cube	Part #	Front	Part #	Metal Color	Price
51-3/8	23-1/2	23-1/2	left	2 file drawers, 24.5" cupboard	164 lb	21.0 ft	DG	?	J654	?	\$2 948

COMMERCIAL TERMS & CONDITIONS

These conditions of sale supersede all previous selling policies. Prices, discounts, lead-times and product offerings are subject to change without notice.

Order Placement

Great Openings requires that all orders be submitted in writing to avoid errors and/or duplication. Sales of all Great Openings' products are made only on the Company's standard terms and conditions of sale, unless modified in writing by an authorized Great Openings representative.

Orders received at Great Openings after 4:00pm EST will be processed the following day.

Order Acknowledgement

We diligently issue order acknowledgements via e-mail within 24 hours of purchase order receipt. If you do not receive an acknowledgement within 24 hours, please call our Customer Service department to determine the reason; we may not have received your order, or we may have questions that are delaying order entry.

PLEASE CHECK
ACKNOWLEDGEMENTS
FOR ERRORS
IMMEDIATELY UPON RECEIPT.

The order acknowledgement process is designed to ensure protection for both the buyer and the seller. We strongly urge the buyer to make sure the acknowledgement accurately reflects the intended purchase.

Order Discrepancies

Great Openings will not be held responsible for extra costs due to errors resulting from purchase order inaccuracies. If and when a discrepancy is detected on the purchase order or acknowledgement, all corrections must be received in writing before further order processing can occur.

Changes, Cancellations

Orders may not be changed, corrected or cancelled, in whole or in part, after Great Openings has issued its order acknowledgement without the written consent of an authorized Great Openings representative. Special order items (special or custom cabinets, Customer's Own Materials (COM) fabric and laminates) already in production are not subject to change or cancellation under any circumstances.

Canadian Orders

Canadian orders may be processed using this price book. The pricing and payment terms included in this book are in U.S. funds. Custom brokerage fees and GST/HST taxes will be charged as separate line items on the invoice. All prices are freight included; FOB: Destination. A Regional Small Order Freight Charge applies to all orders less than \$5,000 list (does not apply to accessory orders). See regional map for applicable fee.

Lead-Time

Lead-times are measured in working days, and begin after receipt of clean order.

Lead-times may change without notice. Stated lead-times will not commence until purchase order is actually entered into our system. We are not responsible for delays caused by order discrepancies or late receipt of COM items.

Special Shipping Instructions

Great Openings will accommodate special shipping/delivery requests whenever possible. Purchaser will be responsible for any and all extra costs incurred by reason of Great Openings complying with a special shipping request. Examples of special requests that may cause extra charges (dollar amounts shown are approximate, actual amounts may vary):

- special carrier/lift gate: starting at \$85.00
- inside delivery: starting at \$50.00
- expediting, re-consignment, delays causing carrier storage: starting at \$50.00
- truck load delivery times after 3:00 pm, Monday through Thursday start at \$400
- Monday through Thursday start at \$4
 truck load delivery after 3:00 pm
- truck load delivery after 3:00 pm, on Friday: \$800
- delivery times outside normal business hours including weekends and holidays: starting at \$450.00 per truck
- exact, narrow scheduling window (elevator time): starting at \$150.00
- non-commercial/residential deliveries: starting at \$60.00

The maximum amount of time allowed for off-loading product from trailers is 3 hours. Carrier costs associated with any additional delivery time will be charged to the dealer. Any additional charges that result from the purchaser failing to accept a shipment as agreed upon will be the responsibility of the purchaser.

Special Delivery Charges

Once a delivery truck arrives at a destination, if the recipient is not ready to accept delivery as scheduled and the truck must wait, deliver "after hours", or make a second drop at a later time, the carrier charges a penalty for that delay which Great Openings must pass on to the customer.

These charges are as follows (dollar amounts shown are approximate, actual amounts may vary):

Night Delivery:

3:30-4:30 p.m.: \$400 additional charge 4:30-5:30 p.m.: \$450 additional charge 5:30 p.m. and later: \$500 additional charge Detention fee will be \$75 per hour after two hours. Drop charge will be \$75 per drop.

Weekend and holiday deliveries will be quoted per load depending on location and delivery time.

Please use caution when planning and communicating delivery requirements so that these exorbitant fees will not be necessary.

Key-Alike Services

Key-alike service is offered free of charge provided the key-alike request is associated with an order for a matching quantity of cabinets. Additional key/core sets, master and core keys are available for a nominal charge. All Great Openings products are keyed randomly prior to shipment. Special cores and keys are shipped separately to be changed-out in the field. See the Specification Guide in the front of this book.

COM & Fabric Grades

If COM materials are difficult to apply or inadequate, Great Openings reserves the right to apply extra charges or to cancel the order. Great Openings has no control over COM material quality or performance and will not be held responsible for material defects or damage caused by improper use or application.

Limited Lifetime Warranty

Great Openings warrants its Great Openings brand Metal Case-goods, Trace and Cayenne Desks, Files, Storage, Lockers and Sparkeology products to be free from defects in materials and workmanship for the life of the product, except as set forth below. This warranty applies to Great Openings products delivered in the United States and Canada and is non-transferable. The warranty is valid from the date of delivery to the End User. This warranty does not cover ordinary wear and tear, improper installation, outdoor use, or direct mis-use of the product. This warranty does not apply to Customer's Own Materials (COM) for fabric, laminates, or edge bands. In addition, supplier warranties will apply to products not manufactured by Great Openings. End User means the final purchaser acquiring a product from Great Openings or the Great Openings Dealer channel for the purchaser's own use and not for resale, remarketing or distribution. Great Openings will not be liable for loss of time, inconvenience, commercial loss, incidental or consequential damages.

EXCEPTIONS TO THE LIFETIME COVERAGE

Laminate Lockers - 12 years

Single, Double, Multi-purpose, Quad, and Cubby Laminate Lockers and includes both TFL and HPL options.

Tables – 5 years

Sparkeology Line Products: Pete and Oscar

Seating and Tables - 2 years

Height Adjustable Tables, Sparkeology Line Products: Ben, Manny, Sly, Sophia, Cupcake, and Lily

High Wear Parts - 1 year

Mobile Storage Casters, Gas Rods, Cushion Pads, Hinges, Power and Electrical components

Surfaces Materials Disclaimer:

- Exact matching of surface finishes, including an exact match to cuttings, samples, or swatch cards are not covered.
- Changes in surface finishes and colorfastness due to aging, exposure to artificial light or exposure to direct sunlight are not covered.

Credit Card Transaction Fee

Credit card payments in excess of the following thresholds will be subject to a 2.16% transaction fee. Please note that Great Openings also accepts payments via ACH, wire transfer, and check – all free of charge.

Type of Sale	Credit Card Threshold (per sales order)	Fee Assessed for Amount Over this Threshold
Commercial	\$10,000.00	2.16%
GSA: Project in USA	\$20,000.00	2.16%
GSA: Project outside	\$30,000.00	2.16%
of USA		

COMMERCIAL TERMS & CONDITIONS

Regional Pricing

Great Openings reserves the right to adopt regional discount programs and small order freight charges to address the freight cost impact applicable to each geographic region. A buyer's region will be determined by shipping destination.

Payment Terms

Orders are invoiced at the time of shipment and payment is due upon receipt of the invoice. Invoices unpaid thirty (30) days after the invoice date are subject to a late payment charge in the amount of one and one-half percent (1-1/2%) per month on the unpaid balance until paid. Great Openings reserves the right to modify or establish special credit arrangement for any customers at any time at its sole discretion. All prices are subject to change without notice.

Remit to: Great Openings Dept. for Lockbox: 9521-11 PO Box 30516 Lansing, MI 48909-8016

Taxes

All sales, use, excise and other applicable taxes (excluding only taxes on the net income of Great Openings) are the purchaser's responsibility and will be invoiced to the purchaser. If purchaser claims an exemption from such taxes, it shall be the purchaser's responsibility to furnish an appropriate exemption certificate to Great Openings.

For Canadian orders, Great Openings does invoice and collect for GST/HST.

Freight Policy

All prices are freight included, F.O.B. Destination. Prices are based on a single shipment to a single location. A Small Order Freight Charge applies to all orders less than \$5,000 list (does not apply to orders for accessories).

See the map below for Small Order Freight Charge by destination. Effective March 1, 2017, orders totaling less than \$5,000 list that are shipped to Michigan, Wisconsin, Illinois, Indiana, Ohio, Kentucky, and West Virginia a Small Order Freight Charge of \$100 net will apply. For orders totaling less than \$5,000 list that are shipped to the remainder of the continental U.S. and southern portions of Canada as shown on the map, a Small Order Freight Charge of \$200 net will apply. For Alaska, Hawaii, and all other portions of Canada, please call for a quote.



(SMALL ORDER FREIGHT CHARGE)

A flat rate \$15 FedEx shipping and handling fee will be charged at time of purchase order to handle incidental small product packages (i.e. keys, name plates, file bars, etc.).

Standard Packaging

All Great Openings' products are packaged in accordance with industry standards and common carrier requirements. Pedestal products are individually boxed with polystyrene corner guard inserts, then palletized, and shrink wrapped. Lateral and storage product packaging consists of corrugated top and bottom trays, corner guards, palletized, shrink wrapped and labeled. For full truckloads only, upon special requests, we can provide a blanket wrapped shipment; please call for a quote.

Shipment and Delivery

Freight is included in the prices as displayed in this price book. All shipments are FOB destination: free freight to destination in the continental United States. Shipments outside the contiguous 48 states will be freight collect from exit port. Exception for Canadian shipments; see the section on Canadian orders. Great Openings will select the mode and carrier of shipment.

- Partial shipments may be necessary and are at the discretion of Great Openings.
- Great Openings cannot guarantee exact time of delivery.
- Any charges resulting from late deliveries beyond our control are not the responsibility of Great Openings.
- Ship dates contained in order acknowledgements are estimated and not quaranteed.

Great Openings will often consolidate orders to maximize shipping efficiency. In these situations, a customers's designated ship date may change, though Great Openings will make every effort to ensure that requested delivery dates are still met.

Product Storage Fees

Once an order enters production, it is not possible to stop production on that order if a last-minute request is made to delay shipment. If it is absolutely necessary to hold the product at Great Openings for a later ship date, a holding fee of \$7 net per pallet or \$100 net per trailer will be assessed each week and partial week until the product ships. Weekly storage fees will be the responsibility of the purchaser on any delayed shipment of a produced order.

Returns

Great Openings will not accept returned goods.

Claim Policy

It is the purchaser's responsibility to examine goods upon receipt and to notify Great Openings customer service with any concerns. Any claims against Great Openings for apparent defects, errors or shortages must be made by the purchaser within five (5) working days after any delivery. Failure by the purchaser to make any claim against Great Openings within (5) days shall constitute acceptance of the goods and waiver of any apparent defects, errors or shortages.

Freight Damage Claims

Great Openings' terms are FOB destination, Great Openings is not responsible for damage that occurs in transit. All Great Openings' products are carefully inspected prior to shipment. The carrier signs for all goods received in apparent good order.

It is the buyer's responsibility to inspect goods upon receipt for both apparent and concealed damage. In the rare instance where shipping damage is found, we ask the purchaser NOT to refuse shipment. Accepting shipment will give us more opportunities to remedy the situation through parts (fronts, tops) replacement and within the guidelines of the stated terms.

Claim and Replacement Policy

In the case of documented shipping damage, Great Openings will file a claim with the carrier and issue at no charge any replacement parts or product only if the purchaser meets the following conditions:

- Product is shipped via a Great Openings designated carrier
- Accept the shipment
- Retain packaging
- Inspect the shipment and document damage on the bill of lading
- Contact Great Openings immediately upon discovery and documentation of damage

Failure of purchaser to meet these conditions will prevent Great Openings from obtaining carrier reimbursement and thereby require us to charge full price for product replacement.

Great Openings is not responsible for labor or trip costs associated with freight damage product replacement.

Concealed Damage Policy

Concealed damage (damage discovered after acceptance with no bill of lading documentation) should be reported to Great Openings immediately upon discovery. Please retain packaging and request carrier inspection immediately. Carrier liability ceases 7 calendar days after receipt of shipment. Great Openings will investigate on a case-by-case basis. In any case, Great Openings assumes no liability beyond the 7-day carrier liability and reserves the right to apply no remedy and/or various remedies dictated by individual event circumstances.

The buyer may make NO DEDUCTION UNDER ANY CIRCUMSTANCES ensuing from freight claims when settling invoices with Great Openings.

Service

Please contact Great Openings with any service concerns:

Great Openings 902 E. Fourth Street Ludington, MI 49431 Ph: 888-712-8582





902 East 4th Street Ludington, MI 49431 888-712-8582 greatopenings.com goorders@greatopenings.com